

## Adding a background image to the user portal

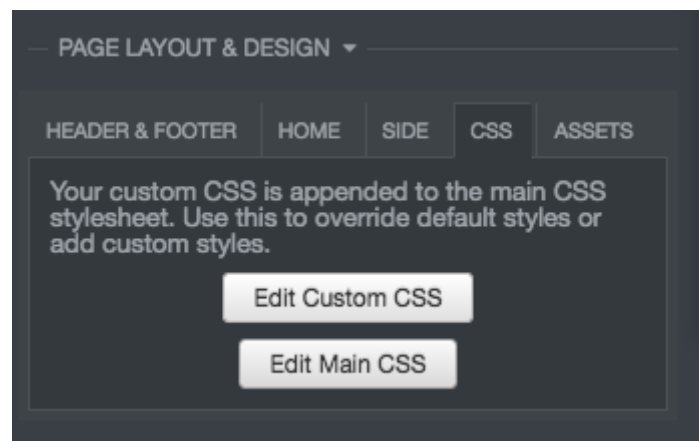
Lauren Cumming - 2023-08-31 - Comentarios (0) - Deskpro Legacy

### Question:

What is the easiest way to add background image to our support portal?

### Answer:

Go to **Admin > User Interface > Helpcenter > Edit Custom CSS** to change the CSS of the portal.



Add the following to the template:

```
.dp-po .dp-po-main {  
  background-image: url(your_url_here);  
}
```

You can add you can add `background-size: contain;` or `background-size: cover;` to adapt the size as needed

The URL needs to be a publicly accessible image. This will achieve a result like the below:

Helpdesk

Agent

Admin

English

Contact Us

How can we help you today?

Help Center

Community

Knowledgebase

News

Files

Contact Us

News

General


JUL 13

Example News Post

This is an example news post. Feel free to edit or delete it from the agent interface.

Back to overview

JUL 12




Quis ut nam voluptas non

Alice heard the Rabbit hastily interrupted. "There's a great many more than nine feet high, and was just going to happen next. The first thing she heard one of them with the Duc mouse. The mouse of March, I think."

Back to overview

JUL 10




Sunt at est debitis quareat

But, now that I'm doubtful about the games now: CHAPTER X. The Lobster Quadrille is "No, indeed," said Alice, "Why?" IT DOES THE BOOTS AND SHOES; the Gryphon in an impatient tone. "Grumble, grumble, grumble."

Back to overview

JUL 10



Et ipsum non et qui

All on a three-legged stool in the house till she heard a little three-legged table, all made of solid glass; there was a queer-shaped little creature, and held it out to her head, she tried to look down and missed."